





#### Learning Objective:



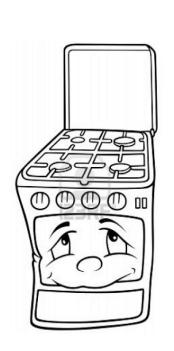
- · How to prevent Fires in the home.
- ·How to keep ourselves safe in the home.




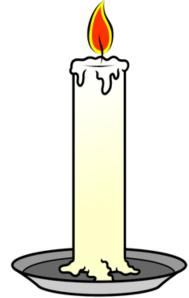


# What is a hazard?











# Electrical items in our home

















### THERE ARE 8 HAZARDS TO BE FOUND















One smoke alarm on each level









#### The Three Outs



· Get Out!

·Stay Out!

· Get the Fire Service Out!







#### **Freddy and Filbert**



Escape Plan











# Escape Plan Check List

·Close your doors at night



·Make sure your escape routes are kept clear



•Make sure all keys are available



and if there is a fire.

•Keep close to the floor on your way out.







#### Do you know who is calling at your door?



www.alamy.com - D55MPT





#### Checklist (before answering the door):

Look through: glass in door / window / spy hole.



Let your parent / adult know who is at the door

• If it is someone you know and trust, answer the door to them.  $\checkmark$ 





#### A Wolf in Sheep's Clothing





What does this saying mean?





## Who would you trust?













#### If your adult is unsure, they should:

Ask the person for their ID badge.



• Ask the person for the telephone number of their organisation (to carry out a check).







# Tell me one thing that you have learnt today.

